



Electrical

- Integral electronic driver
- 120-277V, 50/60Hz
- Meets FCC 47 CFR Part 15/18 Requirements

Construction

- Steel & aluminum housing with black, white or silver finish
- Weight: 3 lbs.

Dimming

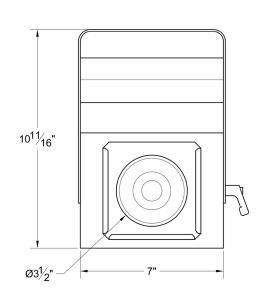
- 1% dim for all 120V options.
- 0-10V: Canopy, DT2, or HDT2 mounting options only. Dims to 0.1% (120V - 277V)
- Leading and trailing edge dimming not available at 277V.

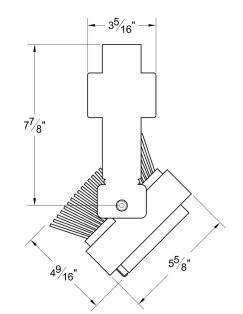
WL80



The WL80 is a high-output flood, equally well suited for illuminating a stage as a worklight or evenly washing a large wall. Available with wide angle reflectors, or an asymmetrical wall wash reflector, this fixture can be batten mounted or track mounted. The WL80 boasts 11,600 source lumens at only 80 watts, rugged construction, and a variety of mounting options.

5 Holt Drive, Stony Point, NY 10980 845-947-3034 www.tslight.com





Model	CRI	Lumens	Efficacy (Lm/W)	Wattage
WL80	92	11,600	150	80

Ordering Matrix

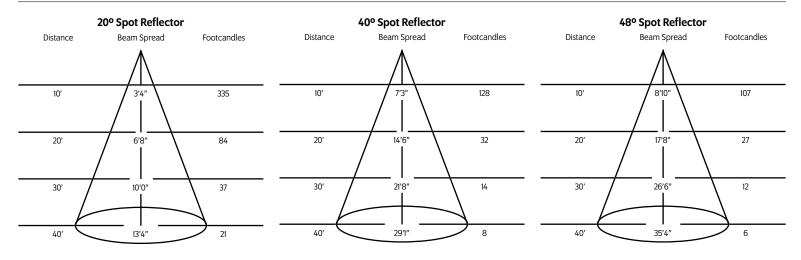
Model	CRI	Color Ter	np	Finish
WL80	92	27 = 2700 30 = 3000 35 = 3500 40 = 4000	K K	B = Black W = White S = Silver
Voltage	Optics	Mounting	Dimming †	Accessories
120 277	20 = 20° 40 = 40° 48 = 48° 64 = 64°	See Mounting Options	TE = Trailing Edge* LE = Leading Edge* 010 = 0-10V	

Maximum operating angle: 45º from vertical

Example: WL80-9230-B-120-48-CM4-010-BD21

WL80-_

Photometric Data



Mounting Options

T1 Track Adapter for commercial grade 1 & 2 circuit track. 120V. For use with larger, heavier fixtures.

TA2 Track adapter for G-Series specification grade 2-circuit track. 120V.

DT2 Track adapter for SpecTrack 2-Circuit data track. 120V.

HTA2 Track adapter for G-Series specification grade 2-circuit track.277V.

HDT2 Track adapter for SpecTrack 2-Circuit data track. 277V.

TA3 Track adapter for G-Series specification grade 3-circuit track. 120V.

CM4 Canopy Mount
USI 6%" x 1½" Unitrut Adapter
TB8 8" \times 8" Portable table base for floor and table use
MN Medium duty pipe clamp for small to large fixtures. For pipes up to 2" O.D.
PC9M Heavy duty pipe clamp for large, heavy

PC9M Heavy duty pipe clamp for large, heavy fixtures. For pipes up to 2" O.D.

Accessories