# **LED9P** 9W LED PROJECTOR 960 LUMENS

MANUFACTURED IN THE UNITED STATES - IBEW







The LED9P is a compact pattern projector that produces intense, sharp or soft edged beams of light. Utilizing an energy efficient LED source, this unit features a unique zoom focusing system that creates various spreads within the same fixture housing.

Built-in pattern slots make this unit capable of projecting stock and custom, steel or glass patterns. Available in black, white and silver finishes. Custom colors available by request and at an additional charge.

### FEATURES

- 10.8W, 960 Lumens
- Long life LED source
- 4-way adjustable framing shutters
- Zoom lens system
- Built-in pattern slot
- Fully dimmable
- Stock or custom, glass or steel patterns
- Numerous mounting options and accessories
- Weight: 3.6 lbs

### PATTERNS

For standard and custom patterns, see the pattern specification sheet. **QR Code is provided below.** 





## FINISH

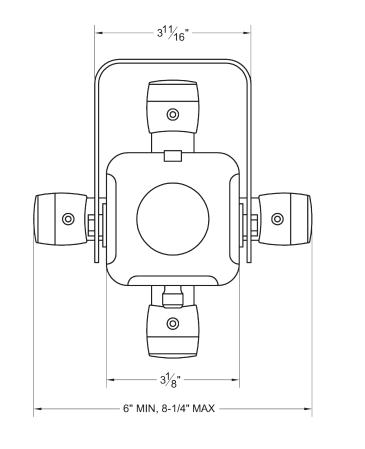
- B Black W White S Silver
- CC Custom Color

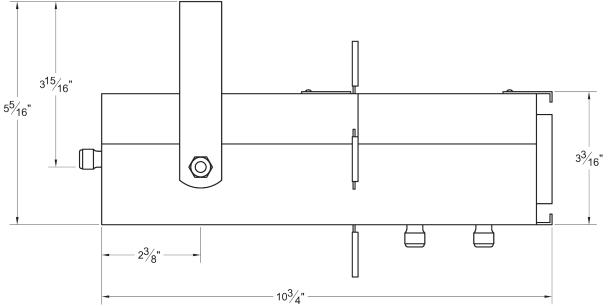
## LED9P 9W LED PROJECTOR 960 LUMENS

MANUFACTURED IN THE UNITED STATES - IBEW



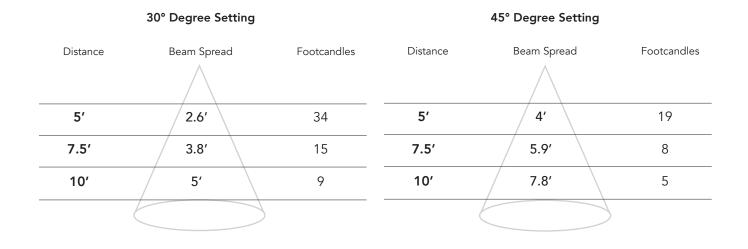








### PHOTOMETRIC DATA



## LED9P 9W LED PROJECTOR 960 LUMENS

MANUFACTURED IN THE UNITED STATES - IBEW





MOUNTING OPTIONS	ACCESSORIES		
<ul> <li>AD1 Track Adapter for commercial grade 1-circuit track. 120V. For use with lightweight fixtures.</li> <li>DT2 Track adapter for SpecTrack 2-Circuit data track. 120V.</li> <li>TA2 Track adapter for G-Series specification grade 2-circuit track. 120V</li> <li>TA3 Track adapter for G-Series specification grade 3-circuit track. 120V.</li> <li>CM4 Canopy mount.</li> </ul>	PH6 PDE SPE CPE GPE2 GPE4 CF4 GF4 DF4 CC18 2I	Pattern Holder Pattern Donut Stock Pattern Steel Custom Pattern Steel Custom Pattern Glass Black and White Custom Pattern Glass 2-Color Custom Pattern Glass 4-Color Color Frame Glass Color Filter Dichroic Color Filter Coiled Cord Iris	
US1 6 5/8" x 1 1/2" Unistrut adapter.	NOTES ON DIMMING		
TB4 6 1/4" Portable wall mount/table base floor, wall or table use.	Visit	tslight.com/resources or scan the QR Code.	
MC Light duty pipe clamp for small fixtures. For pipes up to 1 5/16" O.D.			

**MN** Medium duty pipe clamp for small to large fixtures. For pipes up to 2" O.D.

**PC9M** Heavy duty pipe clamp for large, heavy fixtures. For pipes up to 2" O.D.

## **EXTENSION WANDS**

SP 12	12" Stem
SP 18	18" Stem
SP 24	24" Stem
SP X	Custom Length



#### SPECIFY:

MODEL	FINISH	CRI
LED9P	B = Black W = White S = Silver CC = Custom Color	90 = 90 CRI 95 = 95 CRI
COLOR TEMPERATURE	MOUNTING	ACCESSORIES
27 = 2700K 30 = 3000K	See Mounting Options For Ordering Codes	See Accessory Options for Ordering Codes

### ORDERING INFORMATION

PROJECT:	
LOCATION:	
QUANTITY:	
CONTACT:	
PHONE:	
EMAIL:	

### EXAMPLE: LED9P-B-90-27-MN-PH6

MODEL	LUMENS	CRI	COLOR TEMPERATURE	FINISH	VOLTAGE
LED9P					

5