# CTH30 3000 LUMEN FULL COLOR TUNABLE WHITE

MANUFACTURED IN THE UNITED STATES - IBEW









The **CTH Series** features tunable color and a high CRI output. They can be controlled via DMX/RDM or even 010V controls. They feature tunable white from 1800K-8000K with a CRI of 90+ across the entire temperature range. Rich blues, ambers, reds, violets and greens can be added in gradients or can completely saturate the output of the light. Interchangeable reflectors allow beam angles between 10° and 60°. This fixture is perfect for retail applications such as car dealerships and clothing stores but is equally well suited for illuminating artwork or using in an architainment setting. The variable white feature also makes it a good option for healthcare facilities.

## FEATURES

- 10°, 20°, 40° or 60° field-changeable reflectors
- Weight: 4 lbs.
- 4 DMX Channels

#### COLOR TUNING

- Tunable Range: 1650 8000K
- 90+ CRI
- Dimmable from 100 1% at constant CCT
- Color Gamut Control: gradients of saturated colors from 1 100% can be added to color points
- On board thermal and optical feedback for color consistency and <2 MacAdam ellipse over 50,000 hour life
- Compatible with 0 10V wired controls
- SceneSet enables up to five scenes to be preprogrammed and recalled using a 0 10V recommended dimmer.

#### FINISH

В	Black
W	White
S	Silver
СС	Custom Color

### POWER

- Voltage: 120-277V, 50/60 Hertz
- Power Consumption: 50W for CTH30
- Maximum Operating Temperature: 104°F (40°C) ambient

#### LIGHT BLOCKING SCREENS

Stainless steel screens used singly or in combinations to block transmitted light without changing color temperature.

LBS7-20	20% Light Blocking
LBS7-30	30% Light Blocking
LBS7-40	40% Light Blocking

#### **EMITTER 5-YEAR WARRANTY**

The warranty on the LED Emitter used in this Times Square Lighting product shall have a five year warranty from the date of purchase.

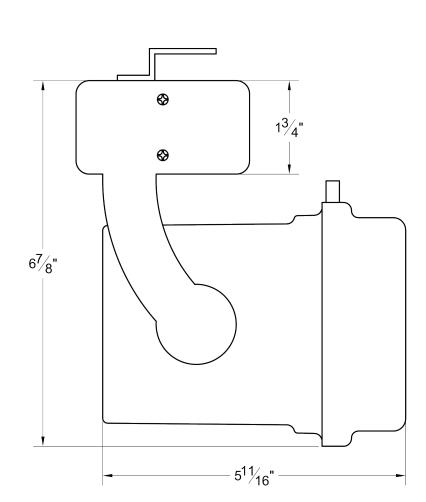
# **CTH30**

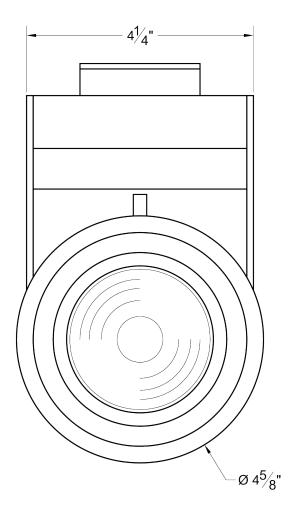
# 3000 LUMEN FULL COLOR TUNABLE WHITE

MANUFACTURED IN THE UNITED STATES - IBEW



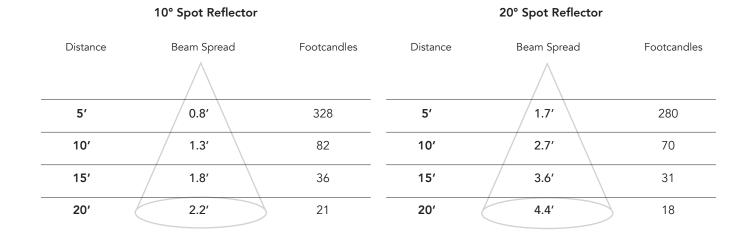




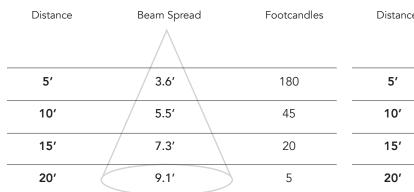




#### PHOTOMETRIC DATA



#### 40° Medium Flood Reflector



#### 60° Flood Reflector

Distance	Beam Spread	Footcandles
5′	5.7'	100
10′	8.7'	25
15′	11.6′	11
20′	14.4′	6

# **CTH30**

### 3000 LUMEN FULL COLOR TUNABLE WHITE

MANUFACTURED IN THE UNITED STATES - IBEW





MOUNTING OPTIONS		ACCESSORIES	
120V. HDT2 Track ada 277V. GAC Track adap CM4* Canopy r MC Light duty p up to 1 5/16" C MN Medium du fixtures. For pip PC9M Heavy du For pipes up to	ity pipe clamp for small to large es up to 2″ O.D. uty pipe clamp for large, heavy fixtures.	ACCESSORIESLV7LouverXL7Cross Baffle LouverBD7ABarndoorHD7HoodXH8Cross Baffle HoodSH7Sparkle HoodCF8Color FrameGF8Glass Color FilterDF8Dichroic Color FilterGF8-6005° x 50° Linear LensGF8-601Beam SoftenerGF8-67350° x 50° Spread LensGF8-702UV Blocking FilterLBS8Light Blocking ScreensCC18Coiled CordSC-24Safety CableIPIntegral DimmerWLWrench Locking	
EXTENSION W	ry for wiring details. /ANDS	NOTES ON DI	MMING
SP 12 SP 18 SP 24 SP X	12" Stem 18" Stem 24" Stem Custom Length	Visit <b>tslight.com/resources</b> or scan the QR Code.	



#### SPECIFY:

MODEL	ARRAY	FINISH
СТН	<b>30</b> = 3000	B = Black W = White S = Silver CC = Custom Color
REFLECTOR	MOUNTING	DIMMING
10 = 10° Degree 20 = 20° Degree 40 = 40° Degree 60 = 60° Degree	See Mounting Options for Ordering Codes	DX = DMX/RDM 010 = 010V Dimming

#### ORDERING INFORMATION

PROJECT:	
LOCATION:	
QUANTITY:	
CONTACT:	
PHONE:	
EMAIL:	

#### EXAMPLE: CTH30-B-20-DT2-010

MODEL	FINISH	REFLECTOR	MOUNTING	DIMMING
СТН30				